Lee Enfield Rifle Association Australia Inc Great War Shoot

MATCH 1 SLOWFIRE (BAYONET FIXED) Saturday AM

Distance	200 yds.
Position	Standing Unsupported
Shots	2 Non convertible sighters and 10 to count.
Target	Modified Fig 11 on screen
Timing	45 seconds per shot.
HPS	50

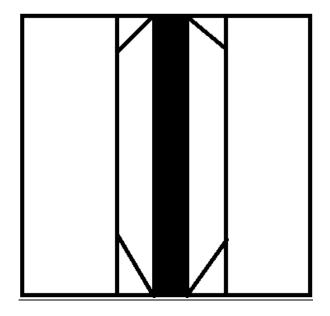
Procedure:

- (1) The firers will be squadded two per target. One will fire whilst the other scores, Firers will then change over.
- (2) Non-convertible sighting shots will be inspected prior to 10 consecutive rounds
- (3) After clearing of rifles Firers will accompany the RO and scorer to the targets for inspection

Target Details

Modified Fig 11 on screen

- a. Hit on the inner band 5 points.
- b. Hit on the outer band 4 points
- c. Remainder of the target 2 points



MATCH 2 SNAP SHOOTING IN THE ATTACK

Distance	200 yds.
Position	Kneeling unsupported
Shots	10 to count.
Target Timing	Figure 12 Modified 10 exposures of 3 seconds with irregular intervals of 5-15 seconds, indicated via whistle
HPS	50

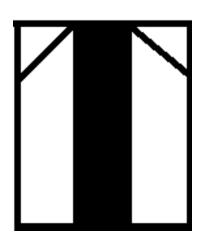
Procedure:

- 1. Targets will be attached following the previous practice. Firers will load 10 rounds and make ready at the order of watch and shoot.
- 2. At the indication of the whistle/siren 3 second intervals will be allowed per shot <u>with</u> <u>one round per indication.</u>
- 3. On completion of the shoot Firers will accompany the RO and scorer to inspect and clear targets
- 4. The firing of more than one shot for any exposure will result in penalty points

Target Details

Modified fig 12 Target

- a. Hit on the inner band 5 points.
- b. Hit on the outer band 4 points



MATCH 3 RAPID

Distance	200 yds.
Position	Prone Unsupported
Shots	10 to count.
Target	Modified Fig 11 on screen
Timing	One exposure of 60 Seconds
HPS	50

Procedure:

- 1. The firer is to be in the standing alert position rifle loaded bolt forward on an empty chamber safety catch applied. (*Standing alert position both feet flat on the ground butt in the shoulder rifle pointing towards the ground at 45° observing to your front*).
- 2. At the indication (whistle/siren) the firer is to adopt the prone position supported position and engage the target with 10 rounds.
- 3. On completion the Firer will accompany the scorer to the target to score and patch.

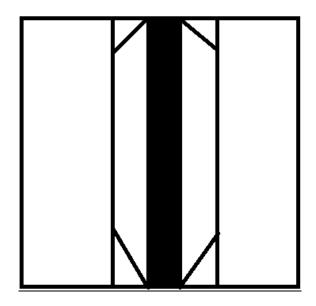
Target Details

Modified Fig 11 on screen

<u>Scoring</u>

a.

- Hit on the inner band 5 points.
- b. Hit on the outer band 4 points



MATCH 4 SLOWFIRE Sunday AM

Distance	300 yds.
Position	Prone unsupported.
Shots	2 sighters and 10 to count.
Target	1914 ARA Tin Hat Target.
Timing	45 seconds per shot.
HPS	50

Procedure:

1. 2 non-convertible sighters will be fired and inspected prior to the main event

Target Details

1914 ARA Tin Hat Target

<u>Scoring</u>

a. Within the Central V bull 5 points.

- b. Hit in the Bull inner 5 points
- c. Additional as per std targets



MATCH 5 KNEELING (BAYONET FIXED)

Distance	200 yds.
Position	Kneeling Unsupported
Shots	2 Non-convertible sighters and 10 to count.
Target	2 nd Class Figure Target.
Timing	45 seconds per shot.
HPS	40

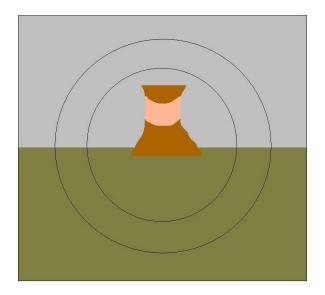
Procedure:

- 1. The firers will be squadded two per target. One will fire whilst the other scores, Firers will then change over.
- 2. Non-convertible sighting shots will be inspected prior to 10 consecutive rounds
- 3. After clearing of rifles Firers will accompany the RO and scorer to the targets for inspection

Target Details

Second Class Figure Target

- a. Hit on the figure 4 points.
- b. Hit in the 24 in circle 3 points
- c. Hit in the 36 in circle 2 points
- d. Remainder of the target 1 point



MATCH 6 RAPID

Distance	200 yds.
Position	Prone Unsupported.
Shots	10 to count.
Target	4 ft Convertible Landscape Target.
Timing	One exposure of 45 Seconds
HPS	40

Procedure:

- 1. The firer is to be in the standing alert position rifle loaded bolt forward on an empty chamber safety catch applied. (*Standing alert position both feet flat on the ground butt in the shoulder rifle pointing towards the ground at 45° observing to your front*).
- 2. At the indication (whistle/siren) the firer is to adopt the prone position supported position and engage the target with 10 rounds.
- 3. On completion the Firer will accompany the scorer to the target to score and patch.

Target Details

4ft Convertible Landscape Target

- a. Bull 12 in circle 4 points.
- b. Inner 24 in circle 3 points
- c. Magpie 36 in circle 2 points
- d. Outer 48 in circle 1 point

